Seward Highway Traffic Safety **Corridor Meeting** Funding for the Engineering "E"

Girdwood Community Center August 7, 2009

David Post, AKDOTPF Planning Manager

You are correct!

A four lane divided highway is the safest design for the Seward Highway.

Same 12

Cost of 4 Lane Divided Hwy

4 Safety Corridors:

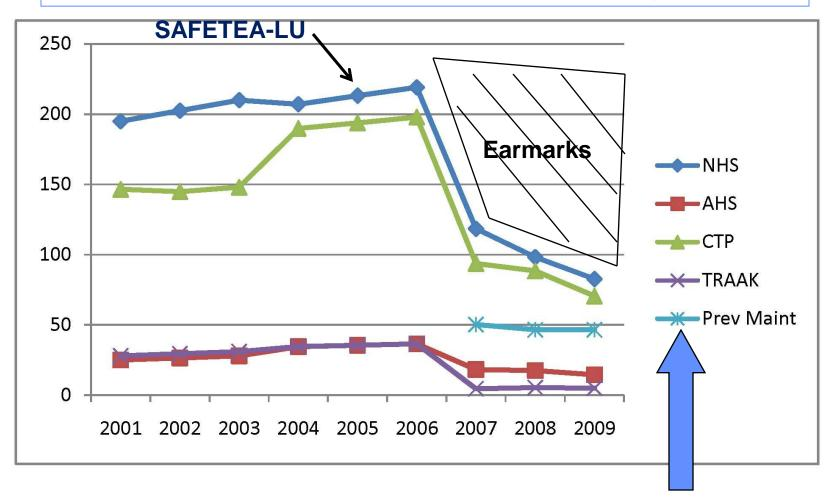
- Parks Highway: \$100+ million
- Seward Highway: \$600+ million
- Sterling Highway: \$100+ million
- Knik-Goose Bay: \$75+ million

TOTAL approximately \$1 Billion

Planning level estimates for construction. Does not include ROW costs. Funding for State Transportation Projects

- Alaska DOT&PF is entirely dependent on federal funding and state/federal "earmarks" for transportation projects.
- Alaska DOT&PF relies on state funding and an increasing amount of federal funds for maintenance.

Alaska's Federal Highway formula funds for the STIP are decreasing



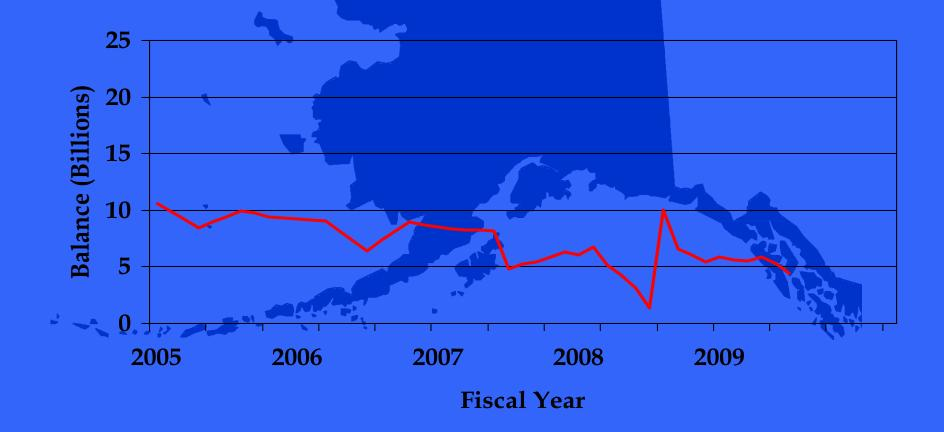
\$50 million/year dedicated to "Pavement & Bridge Rehabilitation"

Highway Account Balance 1957-2005



Source: David Miller, FHWA, presentation to Central Region Transportation Forum October 22, 2008

Highway Account Balance 2005-2009



Ending balance of FY 2008 includes \$8.017 billion transferred from the Federal General Fund

Highway Trust Fund (HTF)

- HTF Revenues from 18.4 cent/gallon fed tax
- Revenue or expenditure formula must be revised to maintain HTF solvency
- Alaska has received 6 to 1 return on taxes paid
 - Pressure from "donor" states to recoup more of their tax dollars

2010–2013 Statewide Transportation Improvement Program (STIP)

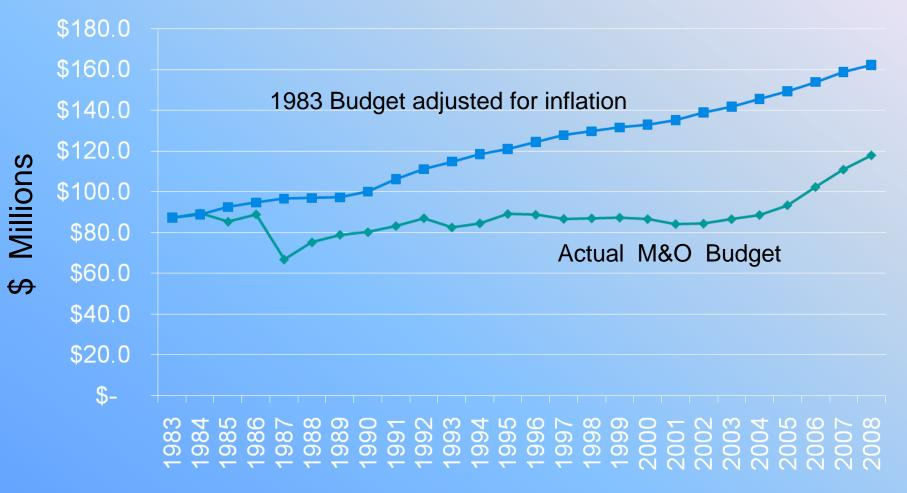
- Programs the anticipated revenues for the next four years.
- Will be available for public review and comment starting late-August
 Available for review and comment

at: www.dot.alaska.gov



EXTRA Slides following a 4 - 13 -

M&O GF Budget, 1983–2008 Actual vs. 1983 Budget Inflation adjusted



Congress stepped in...



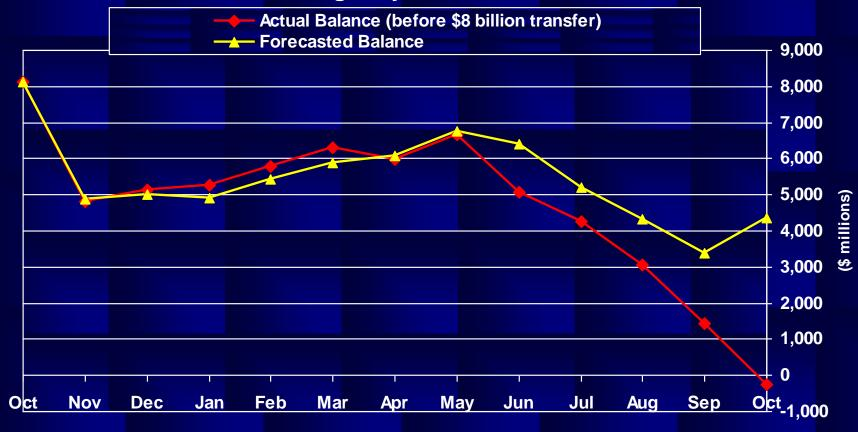
And provided an \$8 Billion infusion of cash into the Highway Trust Fund

Federal Funding

- Federal law limits the amount of \$\$ that is not already directed to specific projects/programs.
- State law defines how these federal \$\$ are allocated
- NHS (includes Seward Hwy, and NHS earmarks) 48%
- CTP 39%
- AHS 8%
- TE 2%

Actual and forecasted Highway Account balance

Actual and Forecast Highway Account Balance for FY2008



Source: David Miller, FHWA, presentation to Central Region Transportation Forum October 22, 2008

Central Region

Where population growth outpaces road improvements

69% of Alaska's population

Limited road system



CRASHES





RUTS



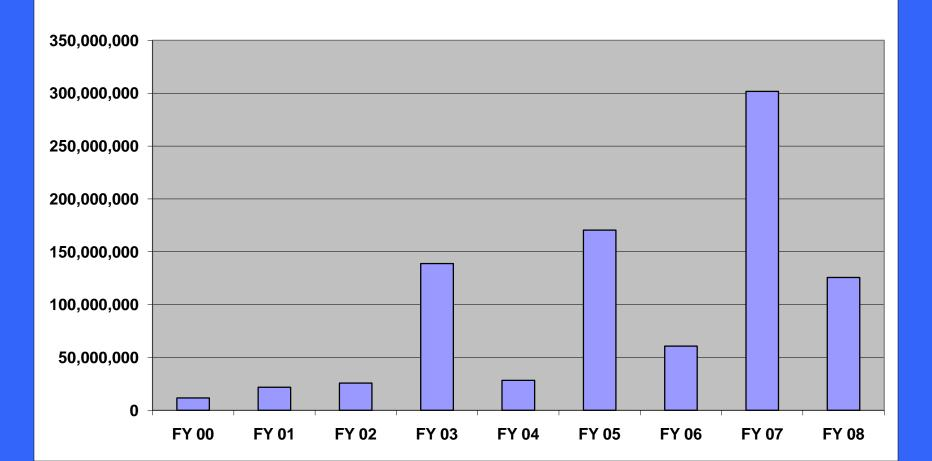
Change in Producer Prices for Construction Segments, 2003 – 2008 (December 2003 = 100)



Source: BLS (CPI, PPI)

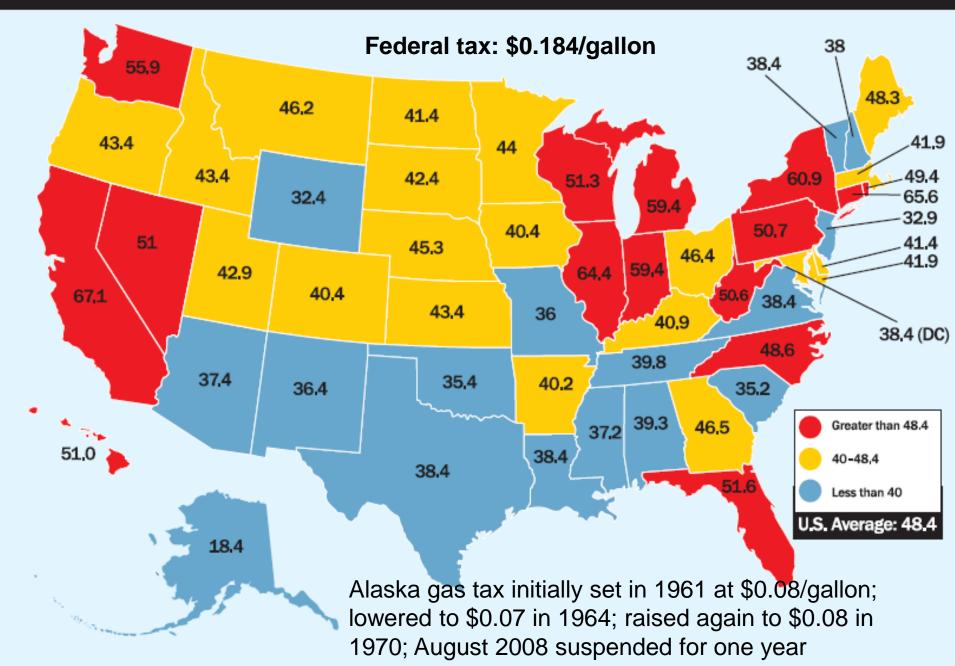
From AGC of America

Non-Federal Funds for Alaska's transportation has increased in recent years





Gasoline Taxes Combined Local, State and Federal (Cents Per Galon)



Highway Account Income 1957–2007



Source: David Miller, FHWA, presentation to Central Region Transportation Forum October 22, 2008